


THE INDIA EMPLOYMENT REPORT 2001-2021



Explaining the What, Where, When & Why of employment trends in India

Employment Market Megatrends in India



5 states - West Bengal, Uttar Pradesh, Bihar, Maharashtra and Andhra Pradesh - accounted for nearly two-thirds of long-term employment generated in the past decade



In the last few years, Engineering courses have seen a faster rate of increase in terms of available talent for employment, compared to IT and Management



A mismatch between available job opportunities and skill sets is responsible for over half the unemployment in the country



A large untapped talent pool exists in the form of women who have studied longer, married late and have not joined the labour force. In 2011, 10 mn women involved in domestic duties were graduates and postgraduates

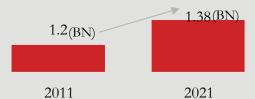


The organised private sector employs largest number of people in Maharashtra, Haryana, Karnataka, Gujarat and Delhi



The number and share of people migrating to urban areas (Tier II and Tier III cities) in search of employment is accelerating. In 2011, 20 mn rural Indians migrated to urban areas; another 13 m migrated across cities in search of employment

India's population is projected to increase by 130-170 MN between 2011 and 2021



Key challenges 2021:

- The magnitude of job creation required by 2021
- Successfully utilising India's demographic dividend, especially in key states
- Absorption of the graduates and technically trained into the workforce

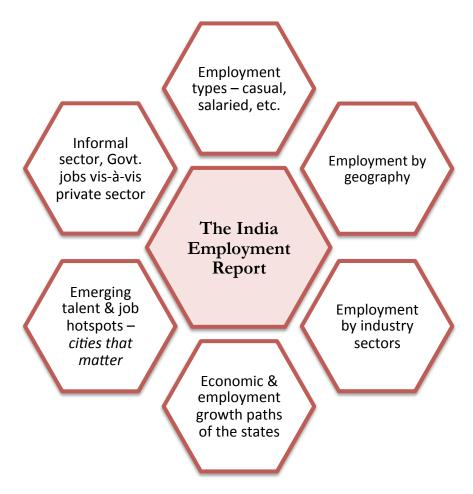
The India Employment Report: A Decision Maker's Guide



The India Employment Report provides strategic insights as well as detailed employment data at the country, state, district and city levels. The report will help you:

- Identify emerging talent and job hotspots
- Understand nature of employment types
- Track talent movement by geography, industry
- Assess sectoral demand for talent
- Feed insights into your talent strategy

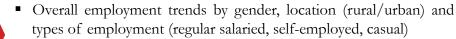
- > Trends from 2001 to 2016
- > Projections for 2021
- National, State,
 District and City-wise analysis
- > Based on data from NSSO, Census and Labour Bureau





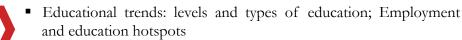
Contents of the Report (indicative)

Broad trends in overall employment



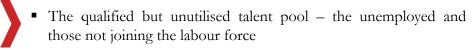
 Changes in urban and rural employment; the role of migration and the impact of employment guarantee schemes

Education and talent pool

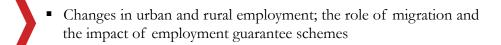


 Availability of talent by subject stream (humanities, science, engineering, information technology, medicine, management

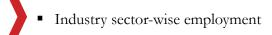
Unemployment



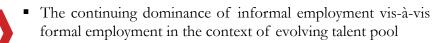
Cities as drivers of employment growth



Employment in sectors



The challenge for the private sector



 The growing private sector: nature of employment and talent absorption

Vocational training and skill development

 How are skill development programmes performing? Employability in comparison to those with other qualifications

Projections for 2021

 National and state level employment numbers, by gender and location (rural/urban) and types of employment

 Emerging urban centres for talent pool and employment, by million plus cities

 Educational profile of the population (employed, unemployed and out of labour force population)

Impact of vocational training on the available skilled talent pool

Report Format & Timeline

• The report will be provided as a soft copy (PDF). A hard copy can be procured at an additional charge

■ The final report will be available by April 7, 2017

Subscription Fees

For Members: Rs 20,000 (plus taxes)

• For non-members: Rs 35,000 (plus taxes)

• Subscription fees are payable in advance

To subscribe to the report, please contact: Ms Preeti Rajput (preeti@ima-india.com)